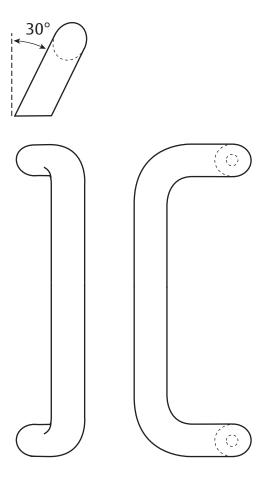
Architectural Door Accessories

ASSA ABLOY

The global leader in door opening solutions

Rockwood RM257 - Tubular - Heavy Duty 30° Offset Pulls



Available Finishes: US3/605 US4/606 US10/612 US10B/613 US10BE/613E US28/628 US32/629 US32316 US32D/630 US32DJ16 313/710 315/711 DIAMETER: 1 1/4" CTC: 10" PROJECTION: 3 3/4"

Specifications:

MATERIAL:

Aluminum, Brass, Bronze, Stainless Steel

FEATURES

Made from solid 1 1/4" rod and its 30° angle cut provides a mounting footprint 80% larger than 1" pulls

300 Main Street

Rockwood, Pennsylvania 15557 P: 800.458.2424 • F: 800.922.9212

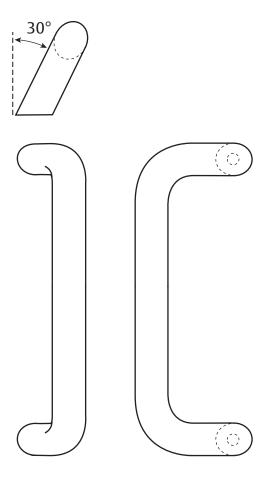
www.rockwoodmfg.com • orders.rockwood@assaabloy.com

Architectural Door Accessories

ASSA ABLOY

The global leader in door opening solutions

Rockwood RM258 - Tubular - Heavy Duty 30° Offset Pulls



Available Finishes: • US3/605 • US4/606 • US10/612 • US10BE/613E • US28/628 • US32/629 • US32316 • US32D316 • US32D316 • 313/710 • 315/711 DIAMETER: 1 1/4" CTC: 12" PROJECTION: 3 3/4"

Specifications:

MATERIAL:

Aluminum, Brass, Bronze, Stainless Steel

FEATURES

Made from solid 1 1/4" rod and its 30° angle cut provides a mounting footprint 80% larger than 1" pulls

300 Main Street

Rockwood, Pennsylvania 15557 P: 800.458.2424 • F: 800.922.9212

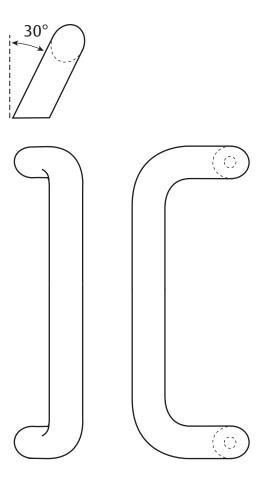
www.rockwoodmfg.com • orders.rockwood@assaabloy.com

Architectural Door Accessories

ASSA ABLOY

The global leader in door opening solutions

Rockwood RM259 - Tubular - Heavy Duty 30° Offset Pulls



Available Finishes: US3/605 US4/606 US10/612 US10B/613 US10BE/613E US28/628 US32/629 US32316 US32D/630 US32DJ16 313/710 315/711 DIAMETER: 1 1/4" CTC: 18" PROJECTION: 3 3/4"

Specifications:

MATERIAL:

Aluminum, Brass, Bronze, Stainless Steel

FEATURES

Made from solid 1 1/4" rod and its 30° angle cut provides a mounting footprint 80% larger than 1" pulls

300 Main Street

Rockwood, Pennsylvania 15557 P: 800.458.2424 • F: 800.922.9212

www.rockwoodmfg.com • orders.rockwood@assaabloy.com